

# **Economic Update**

**MARCH 2024** 

SOFIA ANASTOPOULOS, IMET ETHAN LORD, IMET JASON HEADINGS, MEEDER PUBLIC FUNDS JASON SZABO, MEEDER PUBLIC FUNDS



## **Recent Performance**

6.00% 5.00% 4.00% 3.00% 2.00% 1.00% -1.00% -2.00% -3.00%



-5.00%	2014	2015	2016	2017	2018	2019	2020	2021	2022	2023
Date	2014	2015	2016	2017	2018	2019	2020	2021	2022	2023
IMET Net Return	0.47%	0.22%	0.56%	0.27%	1.25%	3.38%	3.44%	-0.89%	-4.12%	4.73%



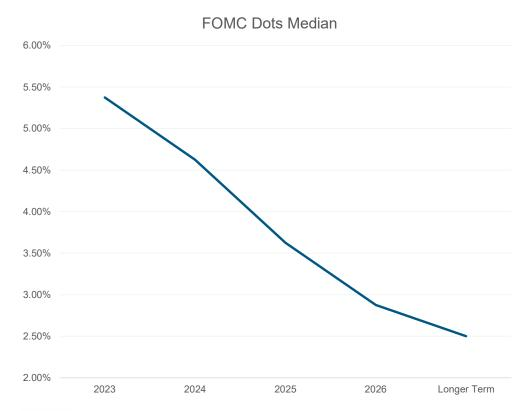
Past performance is not a guarantee of future results.



# **Economic Update**

## The Federal Pivot

#### **FOMC EYEING INTEREST RATE CUTS IN 2024**



#### December FOMC:

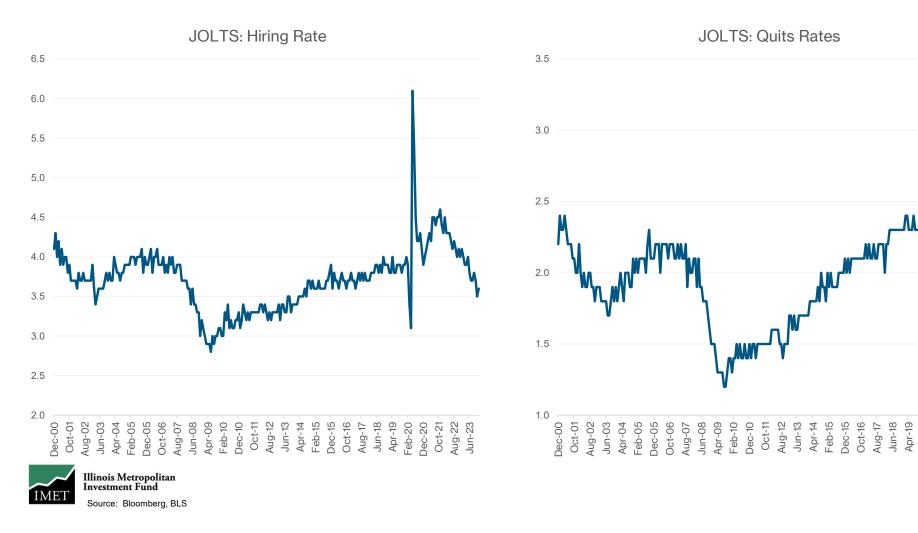
- Communicated 3 Interest Rate Cuts in 2024.
- Growth of Economic Activity Had Slowed
- Job Gains are Strong, but Moderating
- Inflation Elevated, however Easing.

### January FOMC:

- Removed Language Tied to "Firming Policy" if Needed.
- Emphasis Labor Market Is More Balanced.
- Greater Risk in Policy Is Being Too Restrictive
- Powell Pushed Back on Expectations For Cuts to Begin in March.
- FOMC Seeking More Confirming Inflation Data Before Cuts Begin.

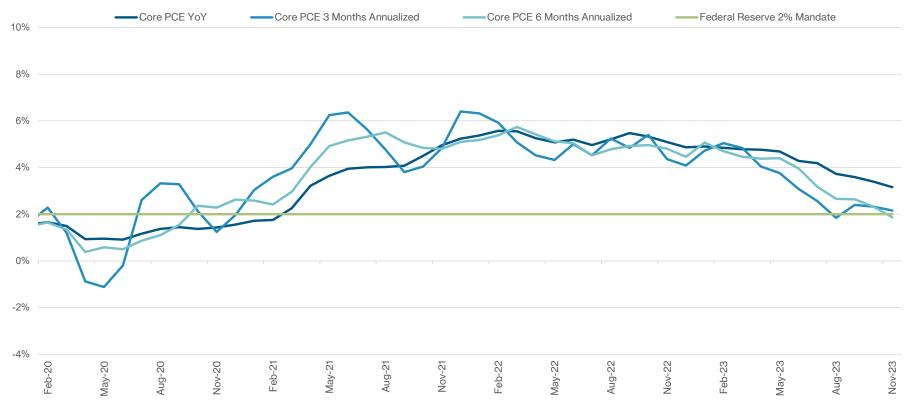


## LABOR MARKET IN BETTER BALANCE



## WHAT'S AHEAD FOR INFLATION

### RECENT DATA POINT TO CONTINUED DISINFLATION

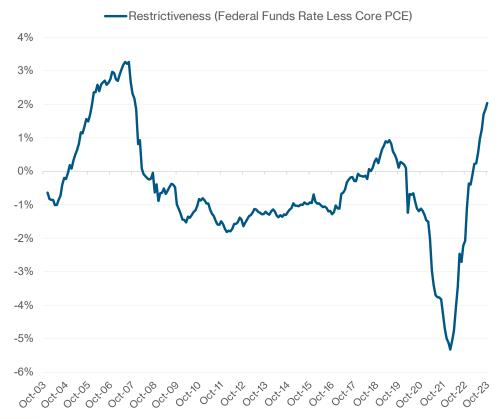




Source: Bloomberg, BLS

## **CENTRAL BANKING 101**

## KEEPING INTEREST RATES UNCHANGED WILL INCREASE RESTRICTIVENESS

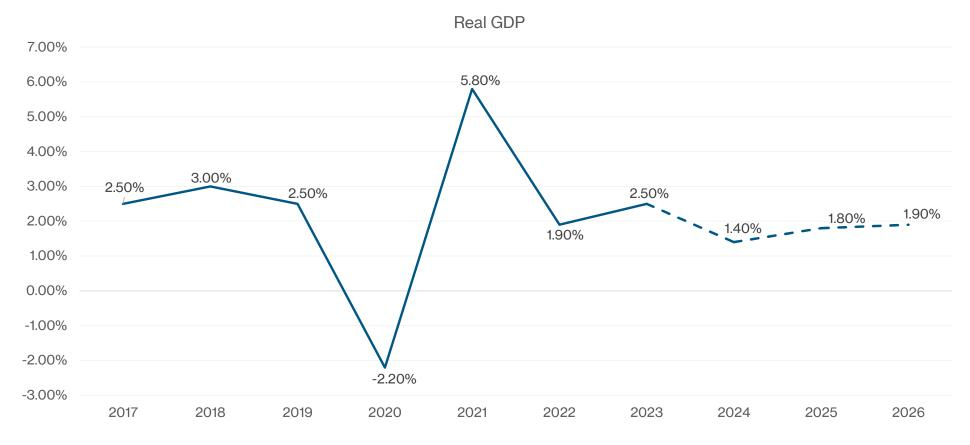


	2023	2024	2025
Federal Funds Rate	5.25% - 5.50%	5.25% - 5.50%	5.25% - 5.50%
Federal Reserve Core PCE Expectations	3.2%	2.4%	2.2%
Implied Restrictiveness	2.15%	2.95%	3.15%



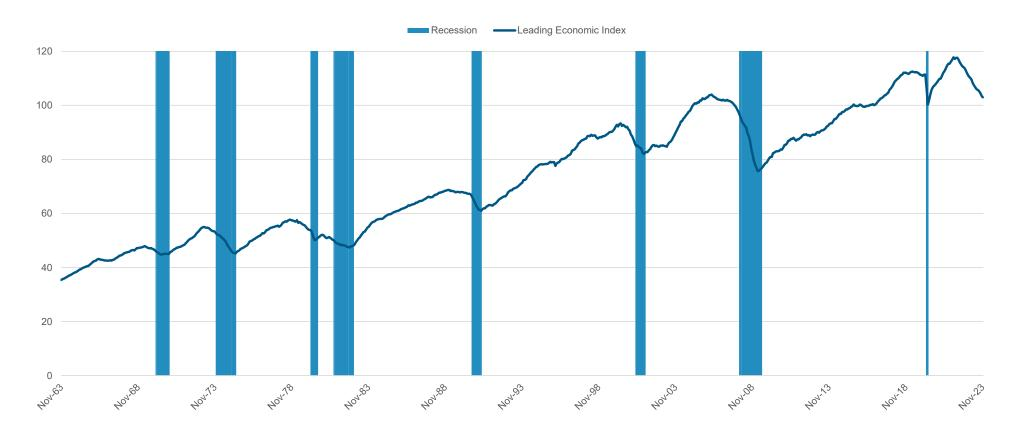
Source: Bloomberg, BLS

# Federal Reserve Economic Forecast (GDP Growth YoY)





# A Recession or a Soft Landing?





9



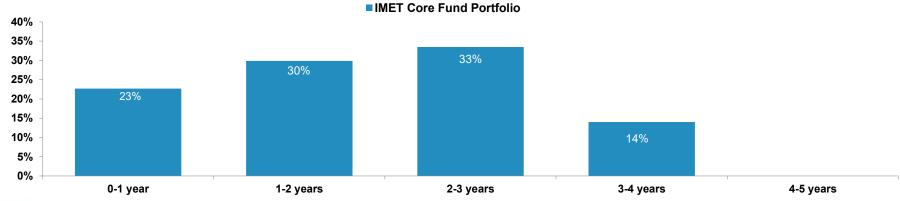
# Portfolio Positioning

## **Current Portfolio**

### IMET CORE FUND AS OF 02/29/2024

Portfolio Statistics	IMET	Portfolio Asset Allocation		
Weighted Average Life Effective Duration WAY at Market Value Net Asset Value Per Share	1.89 1.74 5.06% 20.847	<ul><li>Cash</li><li>Corporate Credit</li><li>US Agency MBS</li><li>US Treasury</li><li>US Agency Debt</li></ul>	75%	

## **Expected Maturity Distribution**





Yield information is annualized. All yield information is shown gross of any advisory and custody fees and is based on yield to maturity at market. Index is the Bloomberg Barclays 1-3 year Government Total Return Index. Past performance is not a guarantee of future results.

## **Historical Annual Returns After Last Rate Hike**

### **BLOOMBERG US GOVERNMENT 1-3 YEAR INDEX PERFORMANCE**





## **Disclosure**

Meeder Public Funds, Inc. serves as the investment advisor for the IMET Core Fund.

Meeder Public Funds, Inc. is a registered investment adviser with the Securities and Exchange Commission (SEC) under the Investment Advisers Act of 1940. Registration with the SEC does not imply a certain level of skill or training. The material presented has been derived from sources considered to be reliable, but the accuracy and completeness cannot be guaranteed.

Past performance does not guarantee future results. Investing in securities involves inherent risks, including the risk that you can lose the value of your investment. Opinions and data presented are not necessarily indicative of future events or expected performance. Meeder Public Funds, Inc. cannot and does not claim to be able to accurately predict the future investment performance of any individual security or of any asset class. There is no assurance that the investment process will consistently lead to successful results. The investment return and principal value of an investment will fluctuate, thus an investor's shares, or units, when redeemed, may be worth more or less than their original cost.



# **Meeder Separately Managed Account Program**

Investment Policy Review	The Investment Policy would be reviewed to ensure it is in line with state law.			
Cash Flow Analysis/Modeling	Throughout the year we will help you monitor your cash flows to determine the proper amount to have invested compared to liquid in cash.			
Investment Strategy	You will have access to our professional investment team that will strategically formulate a custom investment plan to meet your needs as well as the ever-changing interest rate environment.			
Execution of Trades	We utilize our purchasing power and expansive broker network to ensure best price execution.			
Monthly Reporting and Review	We provide consolidated reporting of your assets, including transactions summaries, monthly and quarterly reports, and custom reports for your board, council, or commissioners to keep everyone up to speed on changes in the portfolio and economy. Additionally, we will provide you with annual GASB reporting to aid you with your year-end processes.			
Compliance Monitoring	We have a best-in-class compliance monitoring system. This allows us to build rules for your investment policy, state law, and any additional restrictions placed on the portfolio, allowing us to run both pre- and post-trade compliance monitoring.			
Credit Research	Our in-house research team monitors corporate issuers in the marketplace, determining our approved issuer list and keeping you apprised of any changes.			
Banking and Custody	In the event you would look to establish a new banking or custody relationship, we are here to provide assistance through the process.			
Illinois Metropolitan Investment Fund	Contacts: Nick Vaccari <a href="mailto:nvaccari@meederinvestment.com">nvaccari@meederinvestment.com</a> Jason Headings <a href="mailto:jheadings@meederinvestment.com">jheadings@meederinvestment.com</a>			